



## **Durable & Economical Wall-Mount Electrical Box for Transformers!**

Designed for indoor use, this rugged steel enclosure provides a secure and reliable housing for transformers while offering a cost-effective solution. Its wall-mount design ensures a space-saving installation, making it ideal for various applications. With knock-out holes for easy wiring access and a well-built structure for durability, this enclosure simplifies installation and maintenance.

The box features a vented cover to promote proper airflow, helping to dissipate heat and maintain optimal transformer performance. The removable cover allows for quick and easy access to internal components, making inspections and adjustments more convenient. Whether for commercial, industrial, or residential use, this practical and sturdy electrical box ensures long-lasting performance while keeping your setup organized, protected, and well-ventilated.

## **Features**

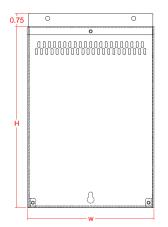
- ☐ Heavy-duty steel construction for long-lasting durability
- ☐ Pre-drilled knock-out holes for hassle-free wiring
- ☐ Wall-mount design for space-saving installation
- ☐ Easy-access panel for maintenance and adjustments
- ☐ Economical solution without compromising on quality

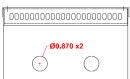



Our power supply can perfectly fit into this wall mount box.



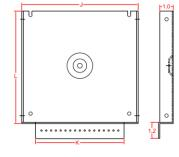
A transformer mounting tray is included for easy installation







Chassis Walls 0.06" thick steel with powder coated in light gray



Mounting Tray 0.08" thick steel with powder coated in light gray

Model	Н	W	D	J	L	K	Suitable Items
CW-1000 CW-2000 CW-4000	10.5" 13.6" 15.0"	7.4" 9.0" 10.0"	4.4" 4.4" 5.3"	6.9" 8.5" 10.5"	6.9" 8.3" 10.3"	5.0"	AN, AS & AU series up to 1000VA, & PS-10Nxx PS AN & AU series 1300 - 2000VA, & PS-13Nxx, PS-15Nxx AU series 4000VA transformers